

# American College Health Association 2021 National College Health Assessment

University of California, Riverside



### **ACHA-NCHA Methods**

The ACHA-National College Health Assessment (ACHA-NCHA) is a national research survey organized by the American College Health Association (ACHA) to assist college health service providers, health educators, counselors, and administrators in collecting data about their students' habits and behaviors on the most prevalent health topics.

**ACHA-NCHA III Spring 2021 Survey** 

University of California, Riverside

Out of a Random Sample of 5,000 Students:

613 Respondents

Response Rate = **6.13**%

Undergraduate Respondents = **70.3**% Graduate Respondents = **29.1**%

\* \* This response rate is considered low and the resulting data may not be representative of the whole UCR student population.

Please use caution when interpreting results. \* \*

### ACHA-NCHA Methods

#### **Topics Covered**

- General Health and Campus Climate
- Nutrition, BMI, Physical Activity, and Food Security
- Health Care Utilization
- Impediments to Academic Performance
- Violence, Abusive Relationships, and Personal Safety
- Tobacco, Alcohol, and Other Drug Use
- Sexual Behavior
- Mental Health and Wellbeing
- Acute Conditions
- Ongoing or Chronic Conditions
- Sleep



## General Health & Campus Climate

81%

of college students surveyed described their health as good, very good, or excellent

Proportion of college students who reported they agree or strongly agree that:

At my college/university, I feel that the campus climate encourages free and open discussion of student's health and well-being





### **Nutrition & BMI**

Drinking 0 sugar-sweetened beverage (per day), on average, in the last 7 days



Drinking energy drinks or shots on 0 of the past 30 days



18.5 - 24.9 Healthy Weight





## Food Security & Physical Activity

Any food insecurity (low or very low food security)

30%

High or marginal food security



Guidelines met for aerobic exercise only\*



Guidelines met for Active Adults\*



\*Recommendation for aerobic activity: 150 minutes or more of moderate-intensity physical activity per week or 75 minutes of vigorous-intensity physical activity or the equivalent combination

\*Recommendation for strength training: 2 or more days a week of moderate or greater intensity activities that involve all major muscle groups



### Health Care Utilization

Receiving psychological or mental health services within the last 12 months



The services were provided by:
My current campus health and/or counseling center



Visiting a medical provider within the last 12 months



The services were provided by:

A medical service provider in my hometown





## Impediments to Academic Performance

Negatively impacted academic performance among all respondents in the sample:

Alcohol use

Cannabis/ marijuana use 2%

Problems or challenges in the last 12 months:

Career

20%

Procrastination

61%

**Family** 

23%

## UC RIVERSIDE

## Impediments to Academic Performance

Any ongoing or chronic medical conditions diagnosed or treated in the last 12 months

Other impediments to academic performance:

Anxiety

Depression

Sleep Difficulties

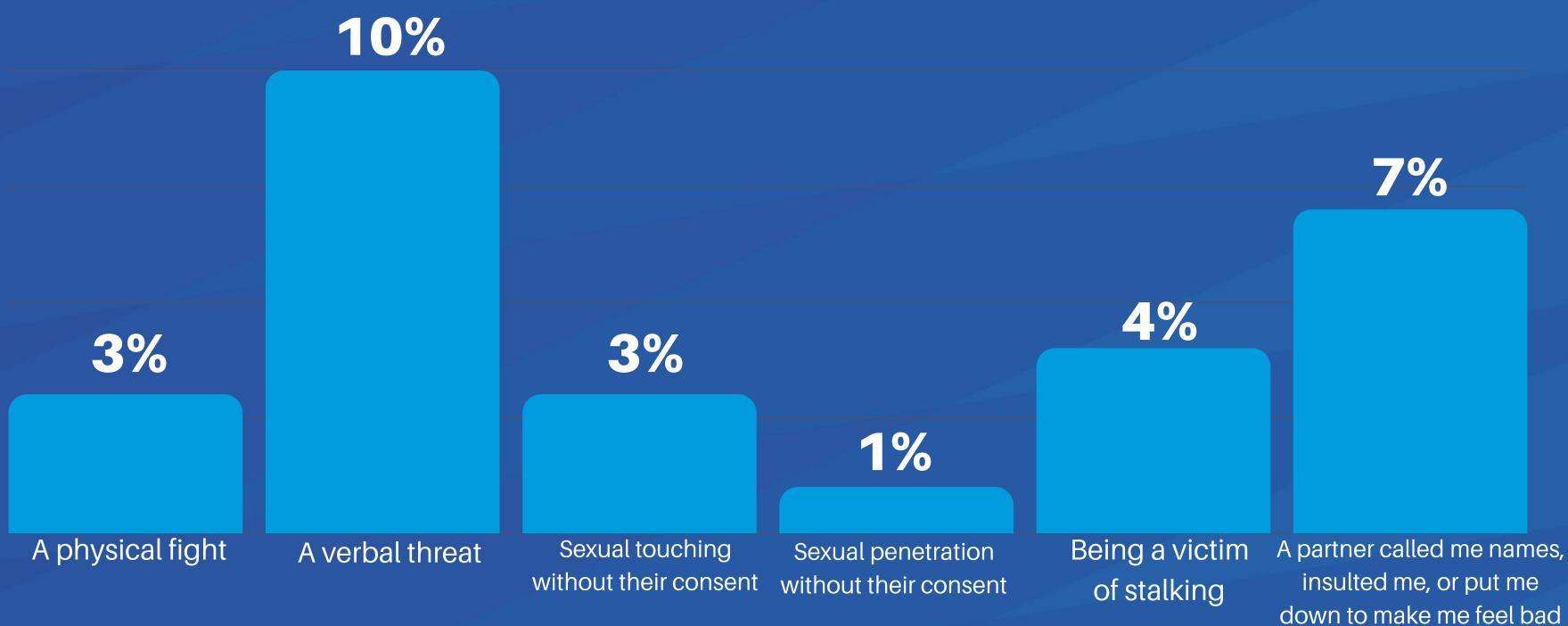
27% 30%

Stress

## UG RIVERSIDE

### Violence, Abusive Relationships, & Personal Safety

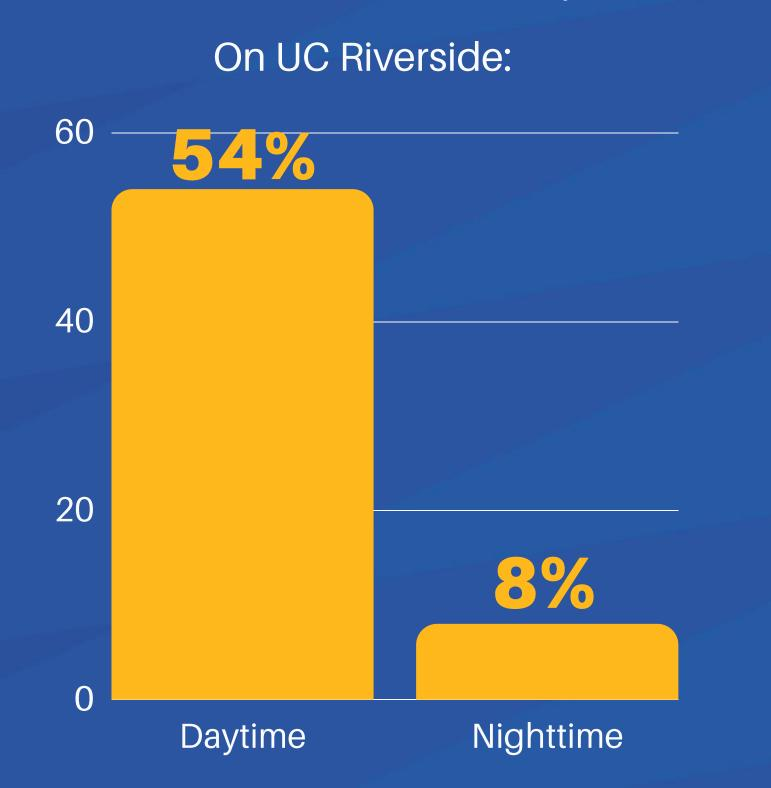
Within the last 12 months, survey respondents reported experiencing:

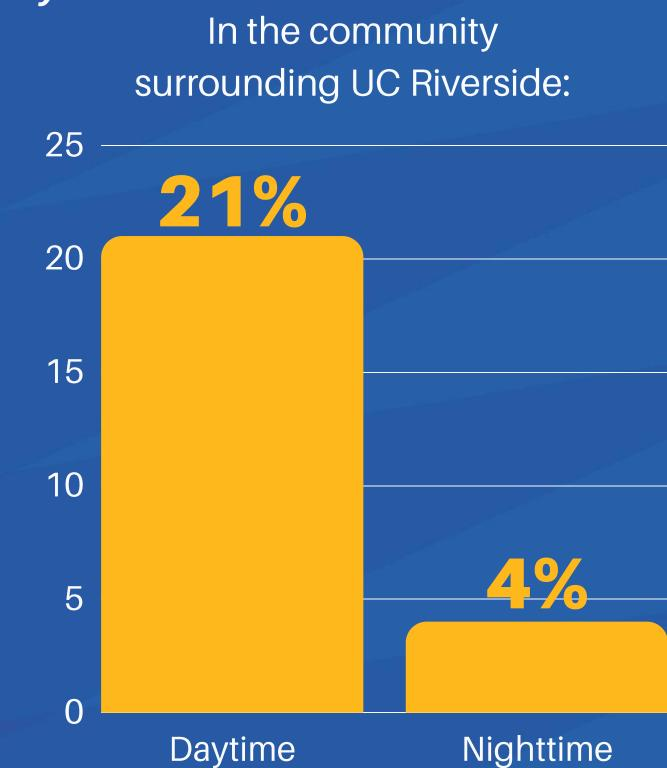




### Violence, Abusive Relationships, & Personal Safety

Respondents reported feeling *very safe*:





## Tobacco

## Tobacco, Alcohol, & Other Drug Use

Tobacco or nicotine delivery products (cigarettes, e- cigarettes, Juul or other vape products, water pipe or hookah, chewing tobacco, cigars, etc.)

Alcoholic beverages (beer, wine, liquor, etc.)

Cannabis (marijuana, weed, hash, edibles, vaped cannabis, etc.)
[nonmedical use only]

Prescription stimulants (Ritalin, Concerta, Dexedrine, Adderall, diet pills, etc.) [nonmedical use only]

**Ever Used** 

23%

**58%** 

37%

7%

## UG RIVERSIDE

## Tobacco, Alcohol, & Other Drug Use



#### **Sedatives or Sleeping Pills**

(Valium, Ativan, Xanax, Klonopin, Librium, Rohypnol, GHB, etc.) [nonmedical use only] Ever used:

4%



#### Hallucinogens

(Ecstasy, MDMA, Molly, LSD, acid, mushrooms, PCP, Special K, etc.)

Ever used:

10%



#### **Prescription opioids**

(morphine, codeine, fentanyl, oxycodone [OxyContin, Percocet], hydrocodone [Vicodin], methadone, buprenorphine [Suboxone], etc.) [nonmedical use only]

Ever used:

4%

Tobacco or nicotine delivery products used in the last 3 months

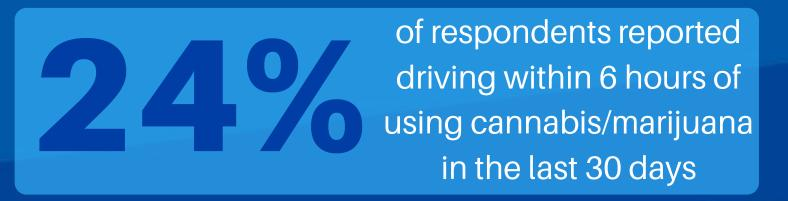
E-cigarettes or other vape products (for example: Juul, etc.)



## RIVERSIDE Tobacco, Alcohol, & Other Drug Use

#### Driving under the influence:





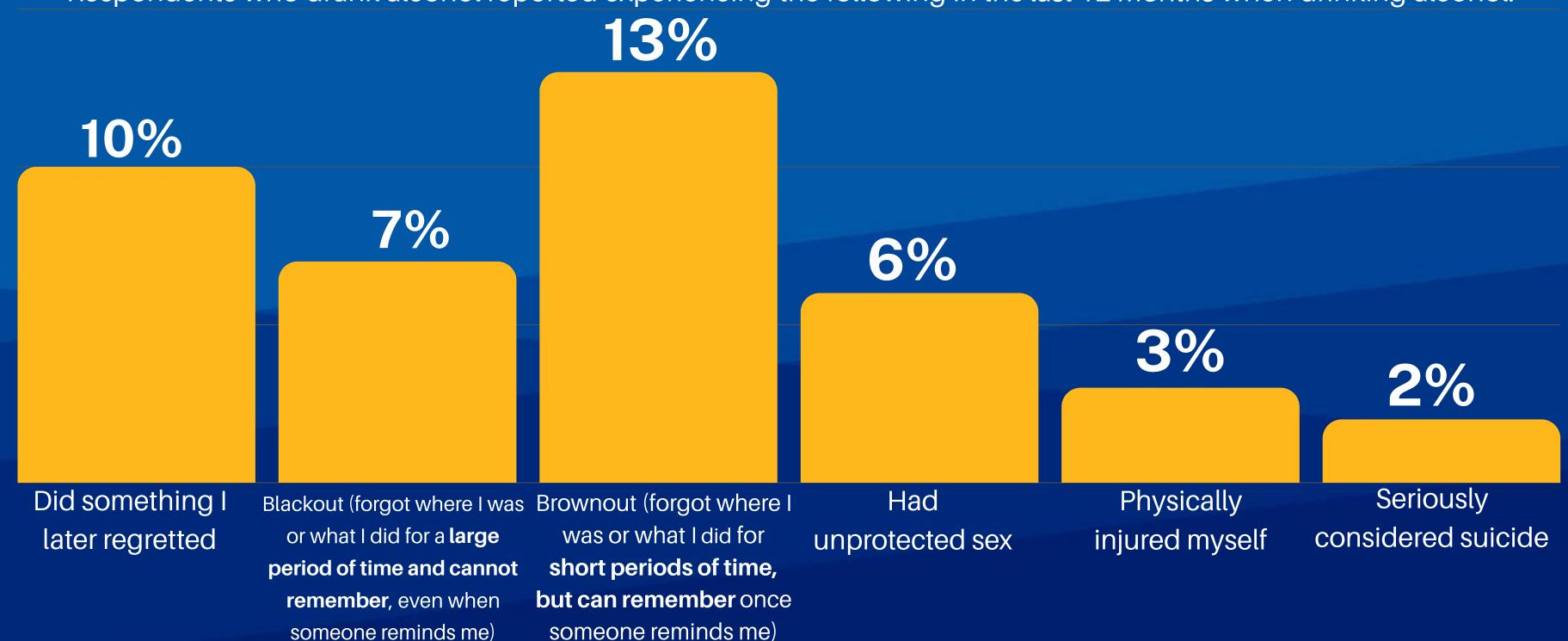
Reported number of drinks consumed the last time students drank alcohol in a social setting

4 or fewer



## RIVERSIDE Tobacco, Alcohol, & Other Drug Use

Respondents who drank alcohol reported experiencing the following in the last 12 months when drinking alcohol:





### Sexual Behavior

Respondents who reported having oral sex, or vaginal or anal intercourse within the last 30 days who reported using a condom or another protective barrier most of the time or always:

Vaginal intercourse Oral sex **Anal intercourse** 





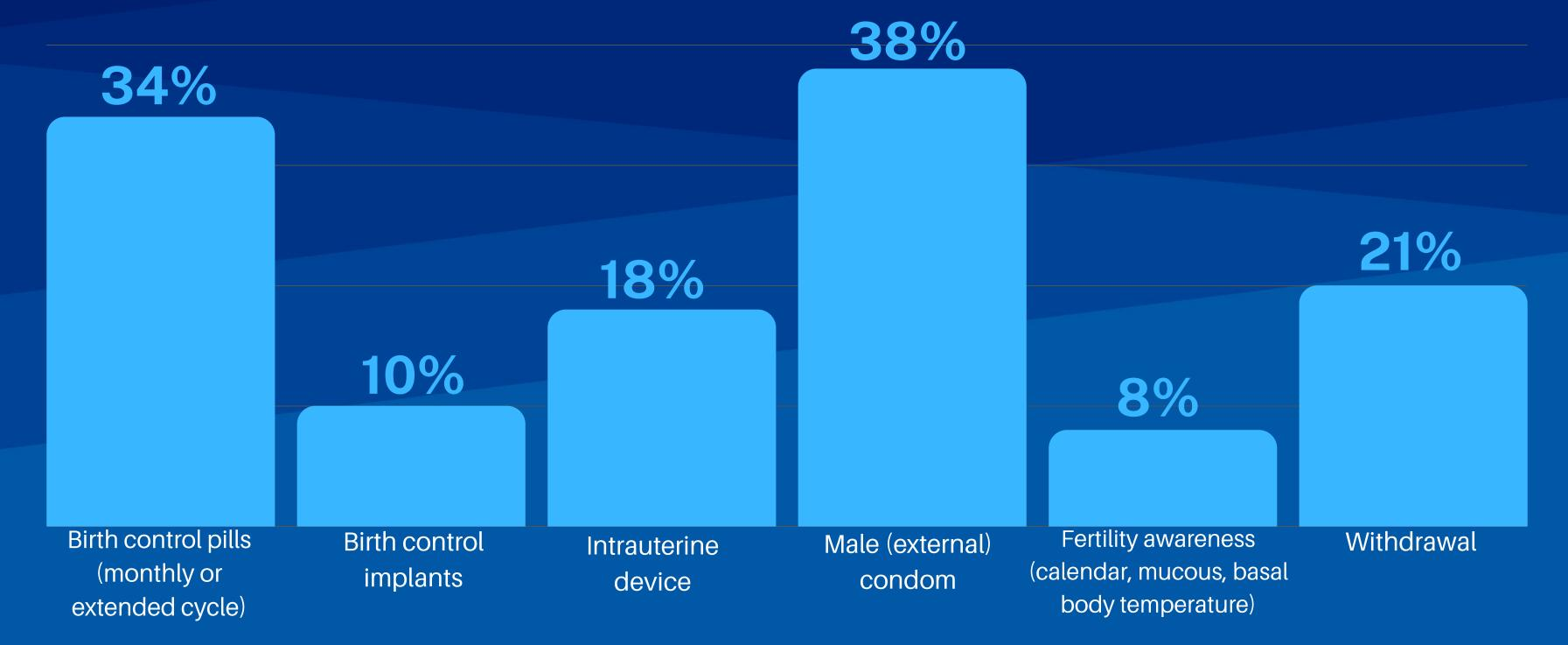
Respondents who reported having vaginal intercourse (penis in vagina) within the last 12 months were asked if they or their partner used any method to prevent pregnancy the <u>last</u> time they had vaginal intercourse:

> Yes, used a method of contraception



### Sexual Behavior

Those students who reported using a contraceptive use the last time they had vaginal intercourse, reported they (or their partner) used the following methods:





## Mental Health and Wellbeing

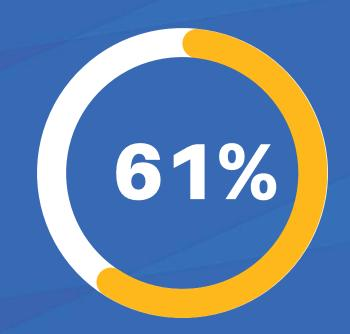
Kessler 6 (K6) Non-Specific Psychological Distress Score (Range is 0-24)

Serious psychological distress (13-24)



UCLA Loneliness Scale (ULS3) Score (Range is 3-9)

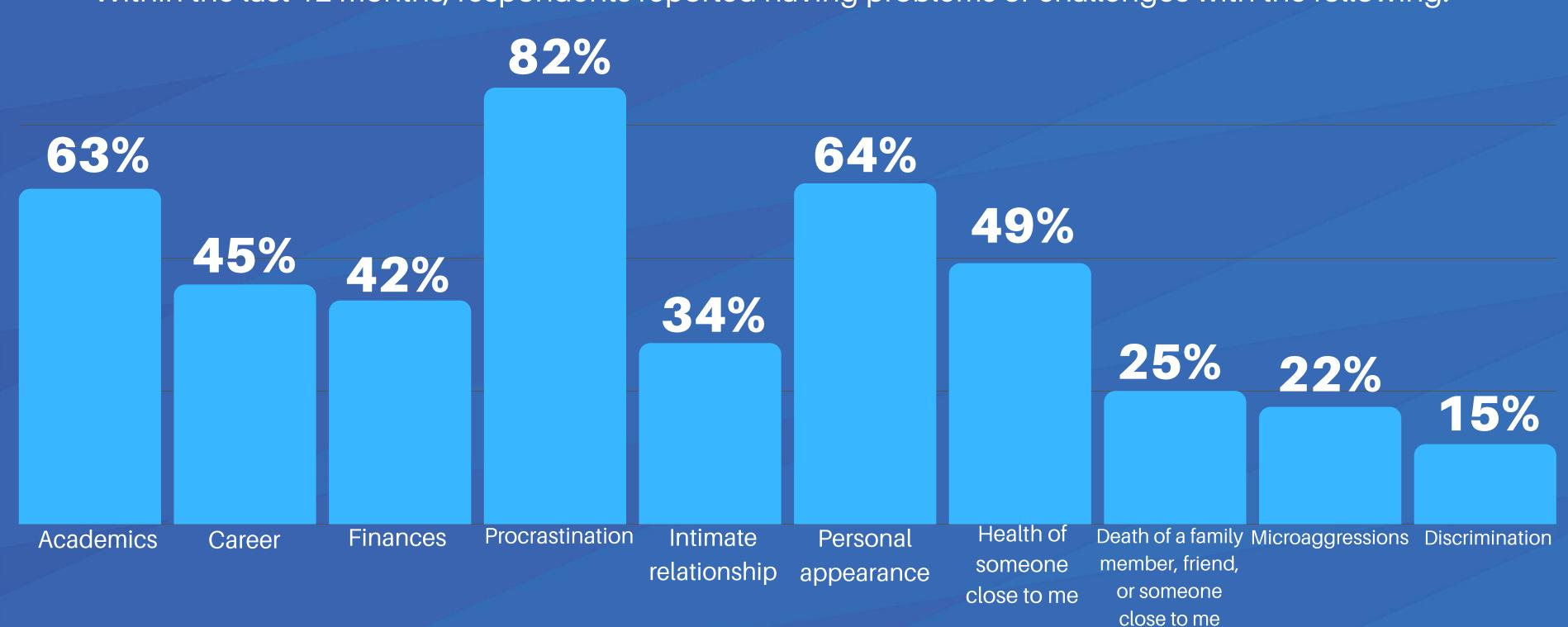
Positive for loneliness (6-9)



## UG RIVERSIDE

## Mental Health and Wellbeing

Within the last 12 months, respondents reported having problems or challenges with the following:



## Mental Health and Wellbeing





of college students surveyed indicated they had <a href="intentionally">intentionally</a> cut, burned, bruised, or otherwise injured themselves within the last 12 months

Suicide Behavior Questionnaire-Revised (SBQR) Screening Score (Range is 3-18)

Positive suicidal screening (7-18)





## Mental Health and Wellbeing

Suicide Attempt

3%

of college students surveyed indicated they had attempted suicide within the last 12 months

Within the last 12 months, how would you rate the overall level of stress experienced:

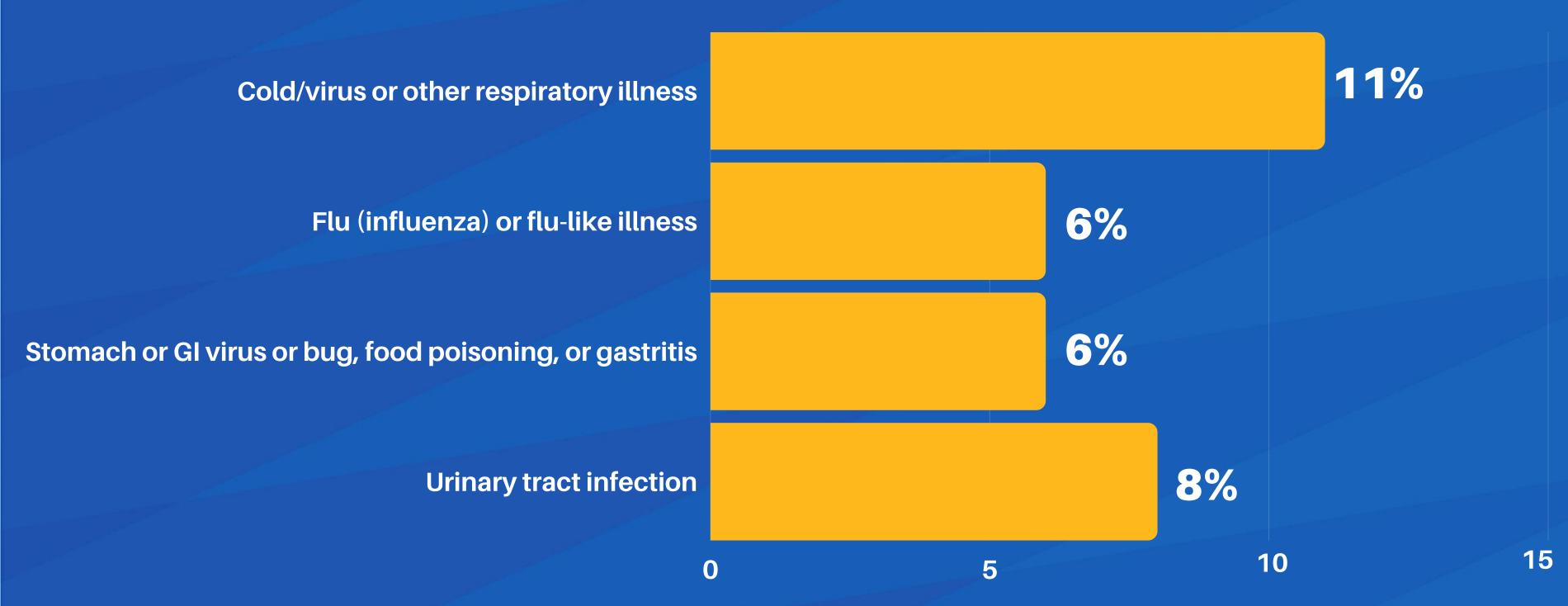
High Stress





### **Acute Conditions**

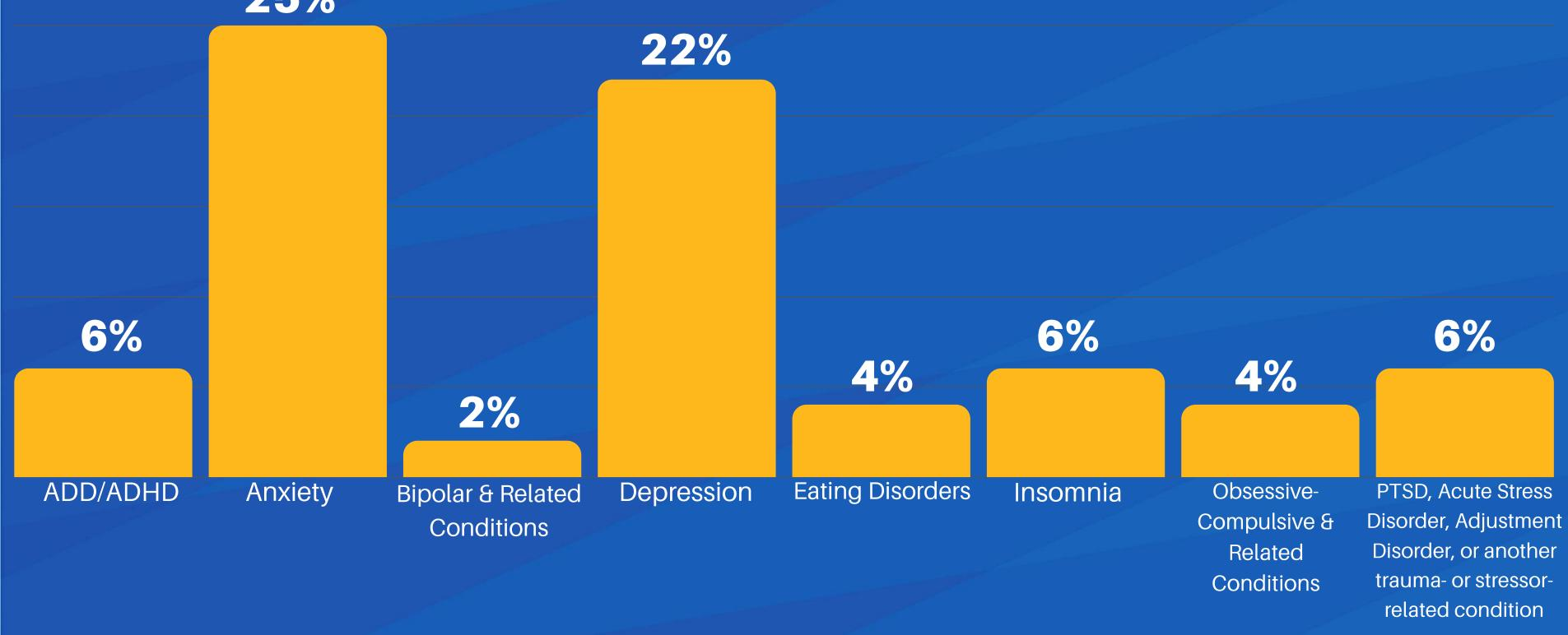
Respondents reported being diagnosed by a healthcare professional within the last 12 months with:



## UG RIVERSIDE Ongoing or Chronic Conditions

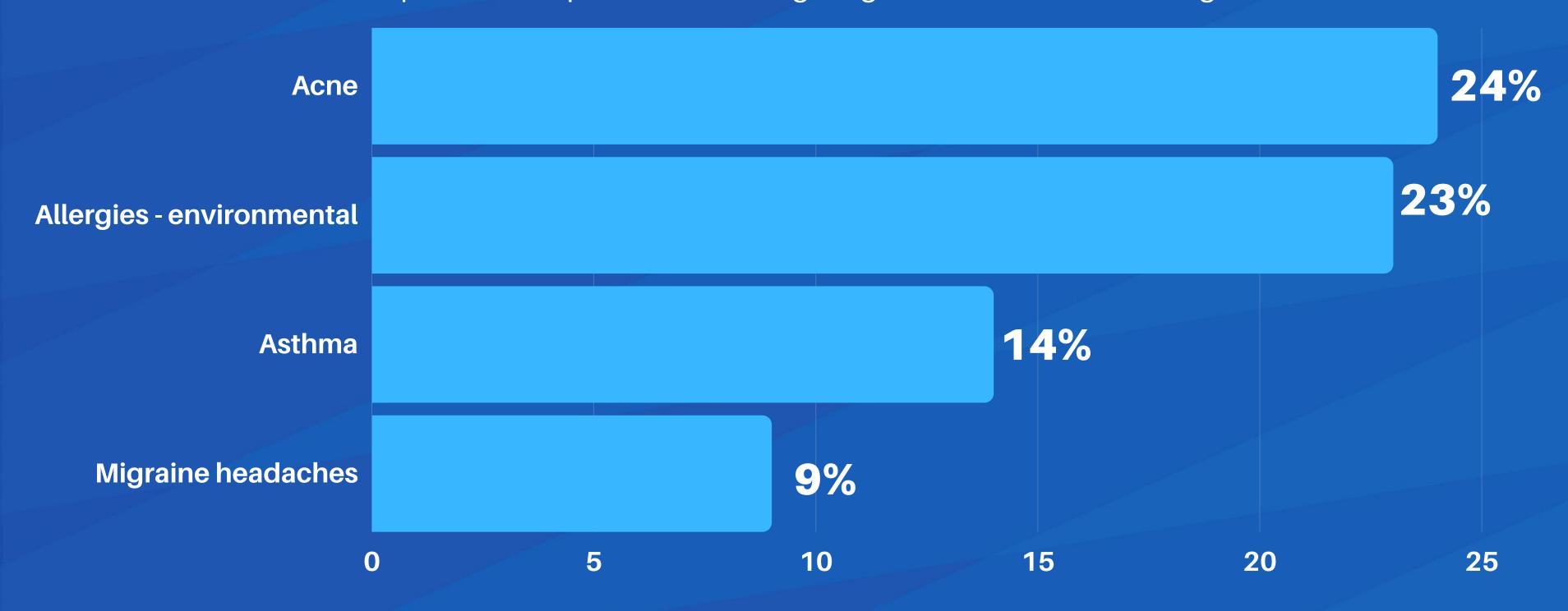
Mental Health

Respondents reported <u>ever</u> being diagnosed with the following:



## RIVERSIDE Ongoing or Chronic Conditions

Other Chronic /Ongoing Medical Conditions
Respondents reported <u>ever</u> being diagnosed with the following:





## Sleep

Reported amount of time to usually fall asleep at night (sleep onset latency):

31 minutes or more



Over the last 2 weeks, students reported the following average amount of sleep (excluding naps):

On Weeknights: 7-9 Hours



Students reported the following on 3 or more of the last 7 days:

Felt tired or sleepy during the day: 6-7 Days





Age

18-20 **48%** years

First Generation
Students

49%

fraternity or sorority:

Greek

Greek 5% member:

Member of a social

Cis Women

70%

Gender

Cis Men

25%

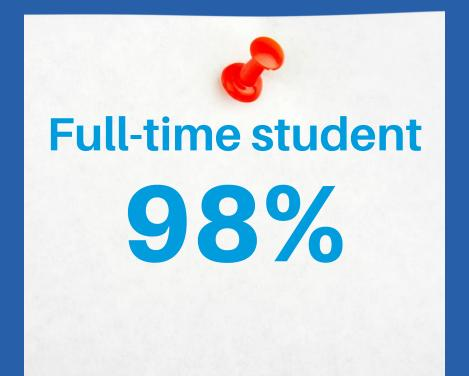


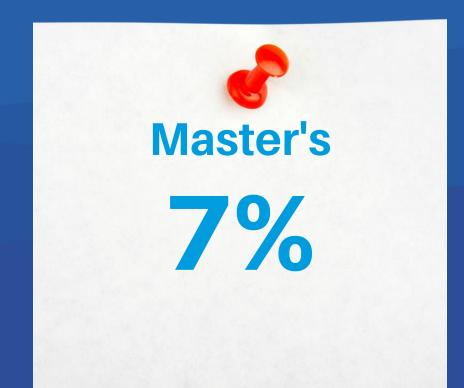
5%



**Student Status** 











**Primary Source of Health Insurance** 

College/university sponsored SHIP plan

34%

Parent or guardian's plan
46%

Housing



Campus or university housing

10%



Parent/guardian/ other family

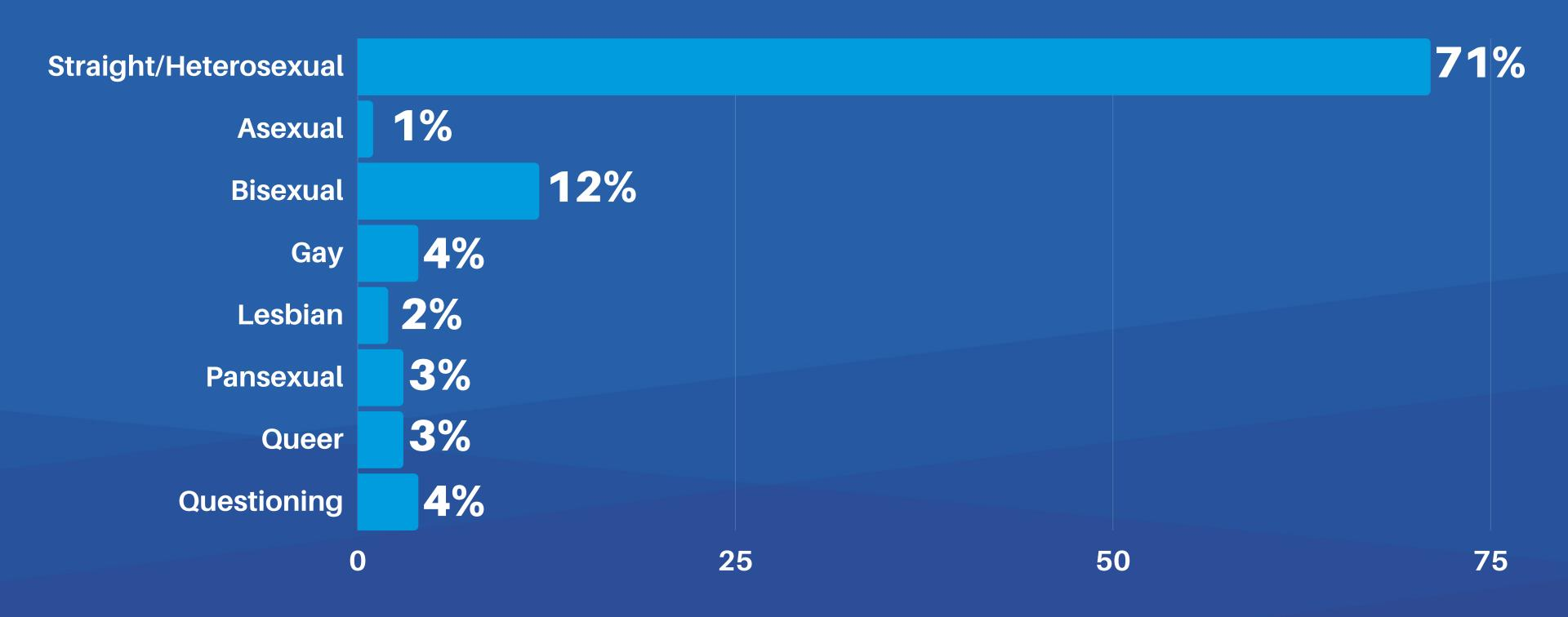
**58%** 

Off-campus

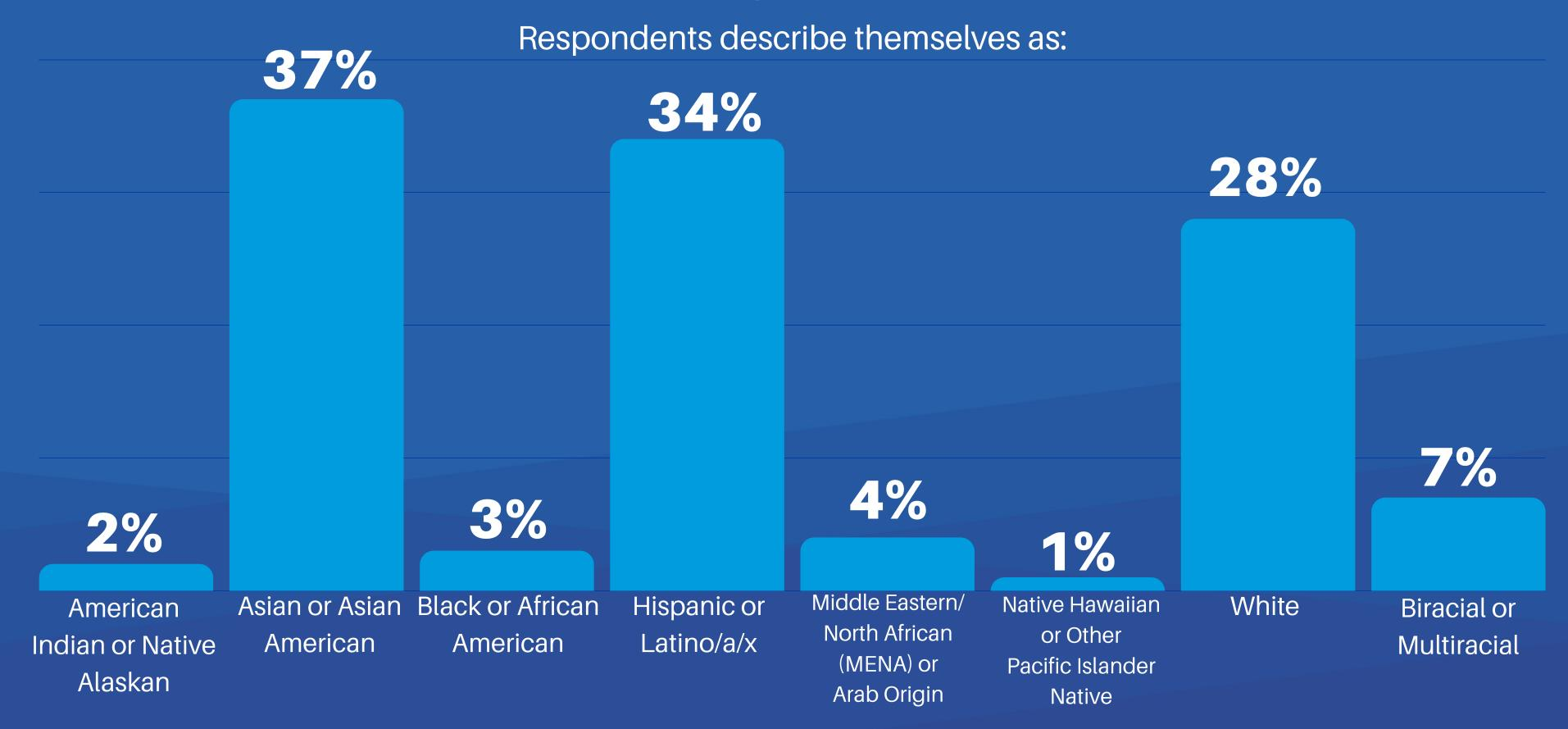
30%



Respondents describe themselves as:

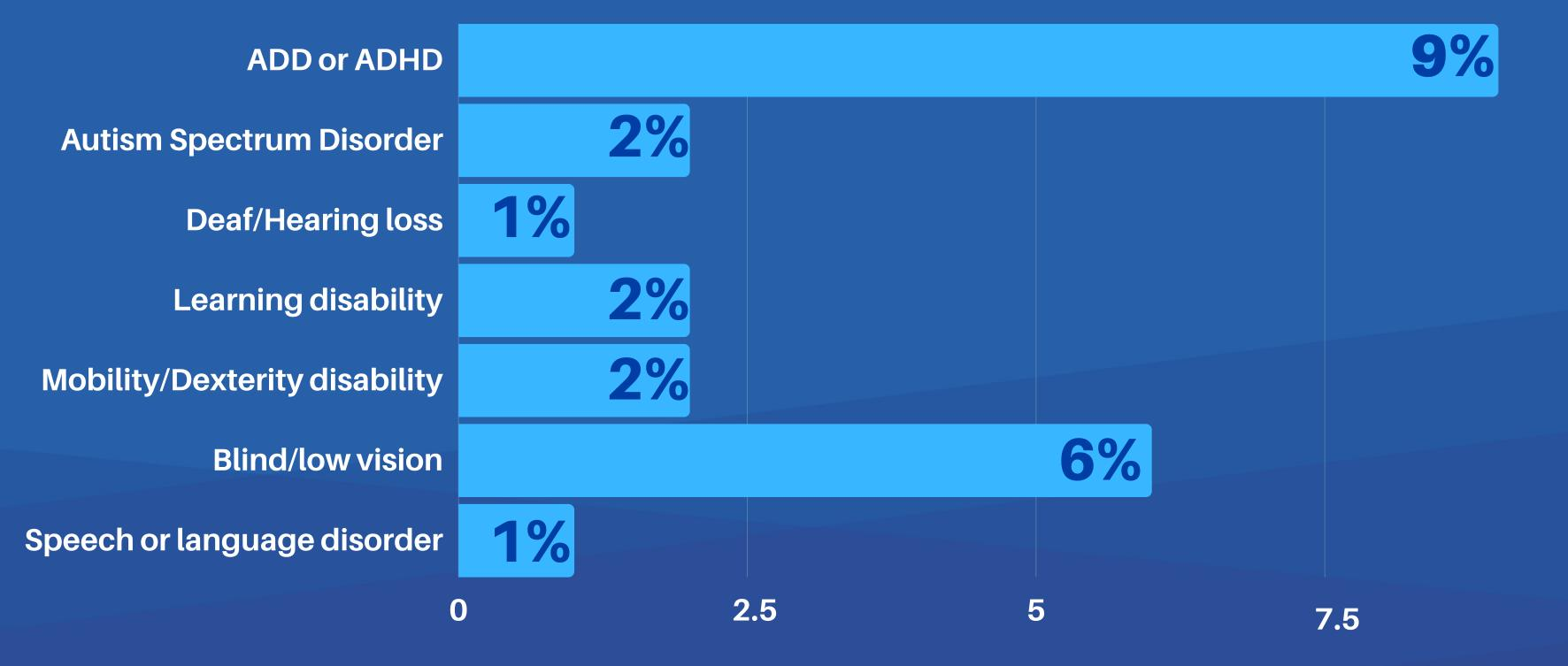









Respondents reported having the following health conditions:



10



For additional information about the survey's administration and results, contact:

Devon Sakamoto (devon.sakamoto@ucr.edu), The Well, UC Riverside - <u>well.ucr.edu</u>

Hayden Harris, Ph.D. (hayden.harris@ucr.edu), Student Affairs Assessment & Research, UC Riverside - saar.ucr.edu



